LH1-10M10E Horn Loudspeaker

www.boschsecurity.com





- ► High efficiency driver
- Excellent speech reproduction
- Provision for inside mounting of the optional line / loudspeaker supervision board
- ▶ Water-and dust protected to IP 65
- ▶ BS 5839-8 and EN 60849 compliant

The LH1-10M10E high-efficiency horn loudspeaker, provide excellent speech reproduction and sound distribution for a wide scope of indoor and outdoor applications. It is ideal for sports grounds, parks, exhibitions, factories and swimming pools. The LH1-10M10E is a rectangular shaped 10 W horn loudspeaker, made from aluminum. The edge of the horn is covered with a PVC profile for protection against impact damage. The rear cover of the horn is made from self-extinguishing ABS (acc. to class UL 94 V0).

The housing color is light grey (RAL 7035), and is water and dust protected.

Functions

Voice Alarm

Voice alarm loudspeakers are specifically designed for use in buildings, where the performance of PA systems is subject to official regulations. The LH1-10M10E is designed for voice alarm systems and is compliant with British Standard BS 5839-8 and EN 60849.

Protection

The horn loudspeaker has built-in protection to ensure that in the event of a fire damage does not cause failure of the connected circuit. In this way, system integrity is maintained, ensuring loudspeakers in other areas can still be used to inform people of the situation.

Connections and Safety

The horn loudspeaker has a ceramic terminal block, thermal fuse, and heat-resistant, high-temperature wiring. Four primary taps are provided on the built-in matching transformer to allow selection of the output power.

The horn loudspeaker has a provision for internally mounting the optional line/loudspeaker supervision board.

Certifications and Approvals

All Bosch loudspeakers are designed to withstand operating at their rated power for 100 hours in accordance with IEC 268-5 Power Handling Capacity (PHC) standards. Bosch has also developed the Simulated Acoustical Feedback Exposure (SAFE) test to demonstrate that the speakers can withstand two times their rated power for short durations. This ensures extra reliability under extreme conditions, leading to greater customer satisfaction, longer operating life, and much less chance of failure or performance deterioration.

| Wind-force | acc. to NEN 6702 : 2007 + A1 : 2008, Bft 11 | |
|---------------------------|--|--|
| Water and dust protection | acc. to IEC 60529, IP 65 | |
| Emergency | acc. to BS 5839-8 / EN 60849 | |
| Safety | acc. to EN 60065 | |

| Installation | /Configuration | Notes |
|--------------|-----------------------|-------|

CE

The connection cable could be fed through a cable gland (PG 13.5) in the rear cover. For loop- through connection, the rear cover is fitted with a second hole (covered as standard supplied).

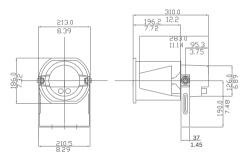
Mounting

Europe

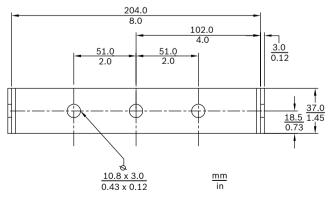
The horn loudspeaker is supplied, complete with sturdy adjustable steel U-shape bracket for mounting onto walls or ceilings, allowing the sound beam to be accurately directed.

Simple Power Setting

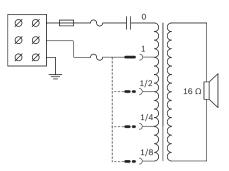
The horn has a three-way ceramic terminal block with screw connection (including earth). Four primary taps are provided on the matching transformer to allow selection of nominal full-power, half-power or quarterpower and eighth-power radiation (in 3 dB steps).



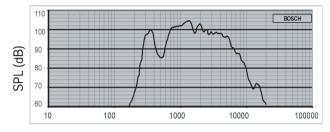
Dimensions in mm (in)

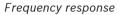


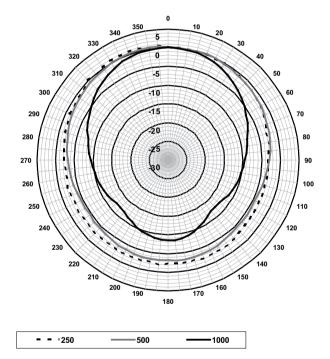
Mounting bracket. Dimensions in mm (in)



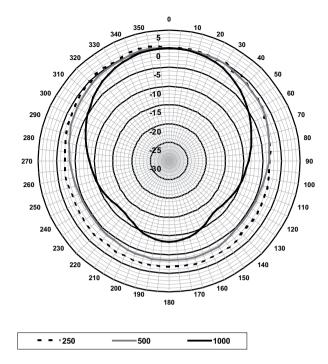
Circuit diagram



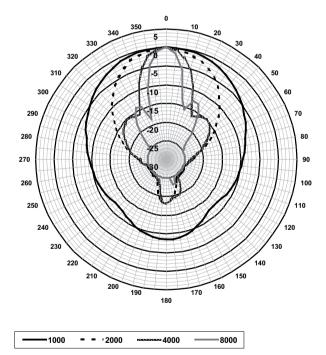


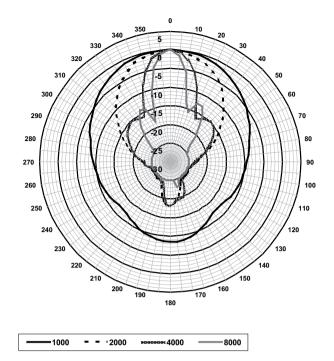


3 | LH1-10M10E Horn Loudspeaker



Polar diagrams (Horizontal and Vertical, measured with pink noise)





| Polar diagrams (Horizontal and | l Vertical, | measured w | ∕ith |
|--------------------------------|-------------|------------|------|
| pink noise) | | | |

| Octave band sensitivity * | | | |
|---------------------------|---------------------|------------------------------|--------------------------------|
| | Octave SPL 1W/1m | Total octave SPL 1W/1m | Total octave SPL Pmax/1m |
| 125 Hz | 55.1 | - | - |
| 250 Hz | 93.1 | - | - |
| 500 Hz | 93.9 | - | - |
| 1000 Hz | 102.0 | - | - |
| 2000 Hz | 100.1 | | |
| 4000 Hz | 97.2 | - | - |
| 8000 Hz | 87.4 | - | - |
| A-weighted | - | 95.8 | 105.7 |
| Lin-weighted | - | 95.6 | 104.6 |

Octave band opening angles

| | Horizontal | Vertical | |
|---------|------------|----------|--|
| 125 Hz | - | - | |
| 250 Hz | 360 | 360 | |
| 500 Hz | 360 | 360 | |
| 1000 Hz | 120 | 125 | |
| 2000 Hz | 72 | 76 | |

| 4000 Hz | 35 | 36 | |
|---------|----|----|--|
| 8000 Hz | 22 | 24 | |

Acoustical performance specified per octave

* (all measurements are done with a pink noise signal; the valuals are in dBSPL)

| Parts Included | | |
|----------------|------------------------------|--|
| 1 | LH1-10M10E Horn Loudspeaker | |
| 1 | PG 13.5 cable gland (fitted) | |

Technical Specifications

Electrical*

| Maximum power | 15 W |
|--|----------------------|
| Rated power (PHC) | 10 W |
| Power tapping | 10/5/2.5/1.25W |
| Sound pressure level at 10 W / 1 W (1 kHz, 1 m) | 112 / 102 dB (SPL) |
| Effective frequency range (- 10 dB) | 280 Hz to 5800 Hz |
| Opening angle at 1 kHz / 4 kHz (-6 dB) | |
| Horizontal | 120°/35° |
| Vertical | 125°/35° |
| Rated input voltage | 100 V |
| Rated impedance | 1000 ohm |
| Connector | Screw terminal block |
| | |

* Technical performance data acc. to IEC 60268-5

Mechanical

| Dimensions (W x D) | (213 x 186) x 310 mm (8.39 x 7.32) x 12.2 in) |
|------------------------------|--|
| | |
| Weight | 3.6 kg (7.93 lb) |
| Color | Light grey (RAL 7035) |
| Material (horn / rear cover) | Aluminum / ABS |
| Cable diameter | 6 mm to 12 mm (0.24 in to 0.47 in) |
| | |

Environmental

| Operating temperature | -25 °C to +55 °C (-13 °F to +131 °F) |
|-----------------------|--------------------------------------|
| Storage temperature | -40 °C to +70 °C (-40 °F to +158 °F) |
| Relative humidity | <95% |

Ordering Information

LH1-10M10E Horn Loudspeaker 10 W, made from aluminum. Order number LH1-10M10E

Represented by:

Americas:

Americas: Bosch Communications Systems 12000 Portland Avenue South Burnsville, Minnesota 55337, USA Phone: +1-800-392-3497 Fax: +1-800-955-6831 audiosupport@us.bosch.com www.boschsecurity.com

Europe, Middle East, Africa: Bosch Security Systems B.V. P.O. Box 80002 5600 JB Eindhoven, The Netherlands Phone: + 31 40 2577 284 Fax: +31 40 2577 330 emea.securitysystems@bosch.com www.boschsecurity.com

 \circledast Bosch Security Systems 2012 | Data subject to change without notice 1932615691 | en, V4, 16. Apr 2012

Asia-Pacific: Robert Bosch (SEA) Pte Ltd 11 Bishan Street 21 Singapore 573943 Phone: +65 6571 2600 Fax: +65 6571 2698 apr.securitysstems@bosch.com www.boschsecurity.com